# City of Franklin, Tennessee Board of Mayor and Aldermen

# FY 2019-2028 Capital Investment Program

Special Work Session: Water & Wastewater

October 22, 2018



# **Agenda**

- FY 2019-2028 Water & Wastewater Project Summary
- Individual Project Review
  - 3 Star Projects (★★★)
  - 4 Star Projects (★★★★)
- Process Moving Forward
- Questions











# FY 2019-2028 Water & Wastewater Project Summary



#### FY 2019-2028 Water & Wastewater Projects Summary

- FY 2019-2028 currently totals \$710,548,854
- 143 Projects across all areas
- Water & Wastewater projects total \$37,359,730
- 52 projects in total:
  - 20 Water Line / Improvement Projects
  - 15 Sewer Line / Improvement Projects
  - 11 Infrastructure Projects
  - 6 Miscellaneous Projects (Lift Stations, Demolitions)



# Individual Project Review



#### FY 2019-2028 Capital Improvement Program

PROJECT # - WM16003
PROJECT NAME - OLD CARTERS
CREEK PIKE WATER LINE
IMPROVEMENTS
EST. COST = \$480,000

EST. TIMEFRAME: FY 2020

STAFF RANKING – 3 STAR ★★★

**PAGE - 110** 





## FY 2019-2028 Capital Improvement Program

PROJECT # - WM16005
PROJECT NAME – ADAMS STREET
INFRASTRUCTURE IMPROVEMENTS
EST. COST = \$1,320,000
EST. TIMEFRAME: FY 2019-2020
STAFF RANKING – 4 STAR \*\*\*
PAGE - 112





## FY 2019-2028 Capital Improvement Program

PROJECT # - WM16006 PROJECT NAME – ADVANCED METERING INFRASTRUCTURE (AMI)

EST. COST = \$1,800,000 EST. TIMEFRAME: FY 2020-2023

STAFF RANKING - 3 STAR ★★★

**PAGE - 114** 

#### CIP FY2019-2028

#### FY 19 thru FY 23

City of Franklin, Tennessee

Type Equipment
Useful Life 20+

Project # WM16006
Project Name Advanced Metering Infrastructure (AMI)

Category Public Utilities

Department Water Management

Contact Water Management Director

Priority 3 Star Project
Status Pending
Total Project Cost: \$1,800,000

Description

Replace current AMR system with AMI equipment. Equipment will provide hourly consumption readings at meter points. These data will help improve customer service, complaint resolution, reduced fuel costs, among other benefits.

Justificatio

Current system is approaching service life. Transition will replace failing equipment and will improve customer focus.

Expenditures	FY 19	FY 20	FY 21	FY 22	FY 23	Total	
Equip/Vehicles/Furnishings		200,000	550,000	550,000	500,000	1,800,000	_
T	otal	200,000	550,000	550,000	500,000	1,800,000	
Funding Sources	FY 19	FY 20	FY 21	FY 22	FY 23	Total	Future
Water Renewal		200,000	550,000	550,000	250,000	1,550,000	250,000
T	otal	200,000	550,000	550,000	250,000	1,550,000	Total



## FY 2019-2028 Capital Improvement Program

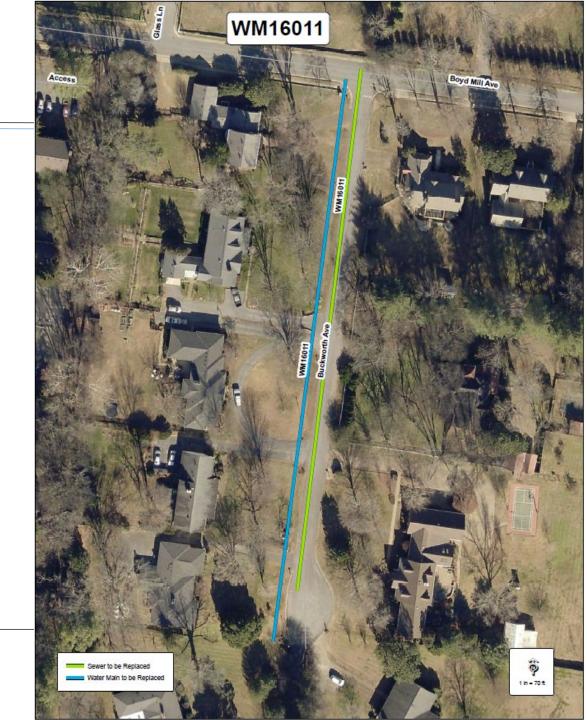
PROJECT # - WM16010
PROJECT NAME – BOBBY DRIVE
WATER LINE REPLACEMENT
EST. COST = \$855,000
EST. TIMEFRAME: FY 2019-2020
STAFF RANKING – 4 STAR \*\*\*
PAGE – 122

WM16010 WM16010 General N B Forrest Dr



#### FY 2019-2028 Capital Improvement Program

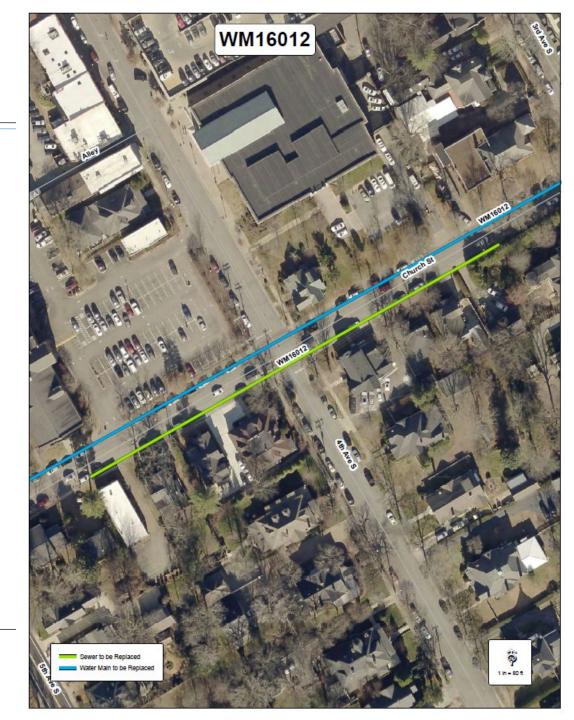
PROJECT # - WM16011
PROJECT NAME – BUCKWORTH
INFRASTRUCTURE IMPROVEMENTS
EST. COST = \$110,000
EST. TIMEFRAME: FY 2022
STAFF RANKING – 3 STAR \*\*
PAGE – 124





## FY 2019-2028 Capital Improvement Program

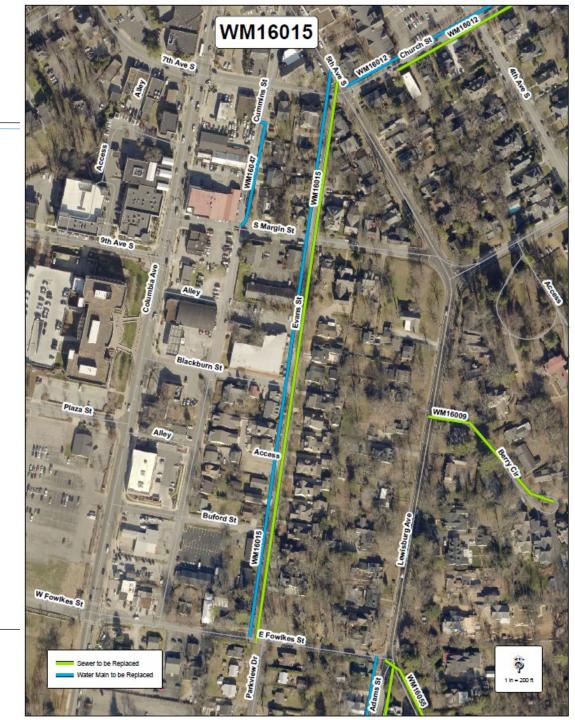
PROJECT # - WM16012
PROJECT NAME – CHURCH STREET
INFRASTRUCTURE IMPROVEMENTS
EST. COST = \$396,500
EST. TIMEFRAME: FY 2019-2020
STAFF RANKING – 4 STAR \*\*\*
PAGE – 126





## FY 2019-2028 Capital Improvement Program

PROJECT # - WM16015
PROJECT NAME – EVANS STREET
SEWER IMPROVEMENTS
EST. COST = \$452,500
EST. TIMEFRAME: FY 2019-2020
STAFF RANKING – 4 STAR \*\*\*
PAGE – 132





## FY 2019-2028 Capital Improvement Program

PROJECT # - WM16017
PROJECT NAME – FORREST STREET
INFRASTRUCTURE IMPROVEMENTS
EST. COST = \$332,500
EST. TIMEFRAME: FY 2021
STAFF RANKING – 3 STAR \*\*
PAGE – 134





## FY 2019-2028 Capital Improvement Program

PROJECT # - WM16019
PROJECT NAME – FRAIZER DRIVE
SANITARY SEWER REHABILITATION
EST. COST = \$50,000
EST. TIMEFRAME: FY 2019
STAFF RANKING – 4 STAR \*\*\*
PAGE – 136





#### FY 2019-2028 Capital Improvement Program


PROJECT # - WM16020
PROJECT NAME – GIST STREET
INFRASTRUCTURE IMPROVEMENTS
EST. COST = \$400,000
EST. TIMEFRAME: FY 2021-2022
STAFF RANKING – 3 STAR \*\*
PAGE – 138





## FY 2019-2028 Capital Improvement Program

PROJECT # - WM16023
PROJECT NAME – HOLIDAY COURT
LIFT STATION REHABILITATION
EST. COST = \$460,000
EST. TIMEFRAME: FY 2019
STAFF RANKING – 4 STAR \*\*\*
PAGE – 144





#### FY 2019-2028 Capital Improvement Program

PROJECT # - WM16030
PROJECT NAME – MURFREESBORO
ROAD WATER LINE REPLACEMENT
EST. COST = \$990,000
EST. TIMEFRAME: FY 2022-2023
STAFF RANKING – 3 STAR \*\*
PAGE – 156

WM16030



## FY 2019-2028 Capital Improvement Program

PROJECT # - WM16033
PROJECT NAME – NEW HOPE
ACADEMY SEWER LINE
REPLACEMENT
EST. COST = \$50,000

EST. TIMEFRAME: FY 2020

STAFF RANKING – 4 STAR ★★★★

**PAGE - 160** 

WM16033



## FY 2019-2028 Capital Improvement Program

PROJECT # - WM16038
PROJECT NAME – SPENCER CREEK
SANITARY SEWER REPLACEMENT
EST. COST = \$2,060,000
EST. TIMEFRAME: FY 2019
STAFF RANKING – 4 STAR \*\*\*
PAGE – 166





## FY 2019-2028 Capital Improvement Program

PROJECT # - WM16040
PROJECT NAME - HIGHWAY 96W
WATER LINE REPLACEMENT
EST. COST = \$258,000
EST. TIMEFRAME: FY 2019
STAFF RANKING - 4 STAR \*\*\*
PAGE - 168





## FY 2019-2028 Capital Improvement Program

PROJECT # - WM16041
PROJECT NAME – WEST END CIRCLE
INFRASTRUCTURE IMPROVEMENTS
EST. COST = \$127,000
EST. TIMEFRAME: FY 2020-2021
STAFF RANKING – 3 STAR \*\*\*

**PAGE - 170** 





#### FY 2019-2028 Capital Improvement Program

PROJECT # - WM19001 PROJECT NAME – SEWER INTERCEPTOR POINT REPAIR PROJECTS

EST. COST = \$1,000,000

EST. TIMEFRAME: FY 2019-2020

STAFF RANKING – 4 STAR ★★★★

**PAGE - 174** 

#### CIP FY2019-2028

FY 19 thru FY 23

City of Franklin, Tennessee

Category Public Utilities Priority 4 Star Project Status Pending

Department Water Management

Contact Water Management Director

Total Project Cost: \$1,000,000

Description

As a result of the Harpeth River 54-inch interceptor failure, the City performed inspections on interceptors 24-inch diameter to 54-inch diameter. The result of those inspections identified numerous point repairs that are necessary to maintain the system.

Justification

The result of the inspections identified numerous point repairs that are necessary improvements for proper operation of the collection system. The Department is still investigating the means to repair the individual locations and will prioritize based upon needs of the system.

Expenditures		FY 19	FY 20	FY 21	FY 22	FY 23	Total
Construction		500,000	500,000				1,000,000
	Total	500,000	500,000				1,000,000
Funding Sources		FY 19	FY 20	FY 21	FY 22	FY 23	Total
Wastewater Renewal		500,000	500,000				1,000,000
	Total	500,000	500,000				1,000,000



#### FY 2019-2028 Capital Improvement Program

PROJECT # - WM19002 PROJECT NAME – SEWER LATERAL CIPP LINING

EST. COST = \$200,000

EST. TIMEFRAME: FY 2019-2020 STAFF RANKING – 4 STAR \*\*\*

SIAFF KAINKING – 4 SIAK X

**PAGE – 176** 

#### CIP FY2019-2028

FY 19 thru FY 23

City of Franklin, Tennessee

WM19002

Project Name Sewer Lateral CIPP Lining

Department Water Management

Contact Water Management Director

Type Improvement

Type Impro Useful Life 20+

Category Public Utilities
Priority 4 Star Project

Status Pending
Total Project Cost: \$200,000

Description

Project#

Laterals to customers that need to be lined with cured-in-placing lining.

Justificatio

Laterals with immediate needs of repairs to prevent failure and/or reduce infiltration and inflow.

Expenditures		FY 19	FY 20	FY 21	FY 22	FY 23	Total
Construction		100,000	100,000				200,000
	Total	100,000	100,000				200,000
Funding Sources		FY 19	FY 20	FY 21	FY 22	FY 23	Total
Wastewater Renewal		100,000	100,000				200,000
	Total	100,000	100,000				200,000



#### FY 2019-2028 **Capital Improvement Program**

PROJECT # - WM19003 PROJECT NAME - SEWER REHABILITATION ON-CALL SERVICES (mains)

EST. COST = \$850.000

EST. TIMEFRAME: FY 2020-2021 STAFF RANKING – 4 STAR \*\*\*

**PAGE - 178** 

CIP FY2019-2028

City of Franklin, Tennessee

WM19003

Project Name Sewer Rehabilitation On-Call Services (mains)

Department Water Management

Contact Water Management Director

Type Improvement Useful Life 20+

Category Public Utilities

Priority 4 Star Project Status Pending

Total Project Cost: \$850,000

FY 19 show FY 23

Project#

Projects identified through evaluation of flow monitoring in which excessive infiltration and inflow are noticed to be affecting flow. Areas can also have significant amount of root intrusion that requires significant maintenance issues

Justification

Projects identified through evaluation of flow monitoring in which excessive infiltration and inflow are noticed to be affecting flow. Areas can also have significant amount of root intrusion that requires significant maintenance issues.

Expenditures		FY 19	FY 20	FY 21	FY 22	FY 23	Total
Construction		400,000	450,000				850,000
	Total	400,000	450,000				850,000
<b>.</b>							
Funding Sources		FY 19	FY 20	FY 21	FY 22	FY 23	Total
Wastewater Renewal		400,000	450,000				850,000
	Total	400 000	450 000				850 000



#### FY 2019-2028 Capital Improvement Program

PROJECT # - WM19004 PROJECT NAME – REHABILITATION OF MOORE'S LANE & HILLSBORO ROAD PUMP STATIONS

EST. COST = \$102,730

**EST. TIMEFRAME: FY 2019** 

STAFF RANKING – 4 STAR ★★★★

**PAGE - 180** 

#### CIP FY2019-2028

City of Franklin, Tennessee

WM18004

#### 19-2028 FY 19 thru FY 23

Project Name Rehabilitation of Moore's Lane & Hillsboro Rd PS

Department Water Management

Contact Water Management Director

Type Improvement

Type Improveme Useful Life 20+

Category Public Utilities Priority 4 Star Project Status Pending

Total Project Cost: \$102,730

Description

Project#

Rehabilitation of these two stations to include new pump bases and other appurtenances to reduce vibration and maintain efficiency. Bypass pumping will be required during maintenance and is inlouded in this cost.

Justification

These two stations have structural/maintenance issues that are hindering the ability of the station to perform effectively. Bypass pumping will be required during maintenance and is included in this cost.

Expenditures		FY 19	FY 20	FY 21	FY 22	FY 23	Total
Construction		102,730					102,730
	Total	102,730					102,730
Funding Sources		FY 19	FY 20	FY 21	FY 22	FY 23	Total
Wastewater Renewal		102,730					102,730
	Total	102,730					102,730



## FY 2019-2028 Capital Improvement Program

PROJECT # - WM19005 PROJECT NAME – SEWER REHABILITATION ON-CALL SERVICES (manholes)

EST. COST = \$200,000

EST. TIMEFRAME: FY 2019-2020 STAFF RANKING – 4 STAR \*\*\*

PAGE – 182

BOMA Special Work Session

October 22, 2018

#### CIP FY2019-2028

#### JIP F Y 2019-2028

City of Franklin, Tennessee

WM19005

FY 19 thru FY 23
Department Water Management

Contact Water Management Director

Type Improvement Useful Life 20+

Category Public Utilities Priority 4 Star Project

Status Active
Total Project Cost: \$200,000

Description

Project#

Manholes that are indetified to be contributors of excessive amounts of inflow & infiltration, or corrosion from hydrogen sulfide gases due to due

Exact locations of manholes will be determined based upon identified need and in adjacent project status.

Project Name Sewer Rehabilitation On-Call Services (manholes)

ustification

Lining of manholes will reduce excessive infiltration and inflow and reduce the amount of excessive flow on downstream structures.

Expenditures		FY 19	FY 20	FY 21	FY 22	FY 23	Total
Construction		100,000	100,000				200,000
	Total	100,000	100,000				200,000
Funding Sources		FY 19	FY 20	FY 21	FY 22	FY 23	Total
Wastewater Renewal		100,000					100,000



## FY 2019-2028 Capital Improvement Program

PROJECT # - WM19006
PROJECT NAME - OAKWOOD
TRANSMISSION MAIN IMPROVEMENTS
EST. COST = \$1,895,000
EST. TIMEFRAME: FY 2021-2024
STAFF RANKING - 3 STAR \*\*
PAGE - 184

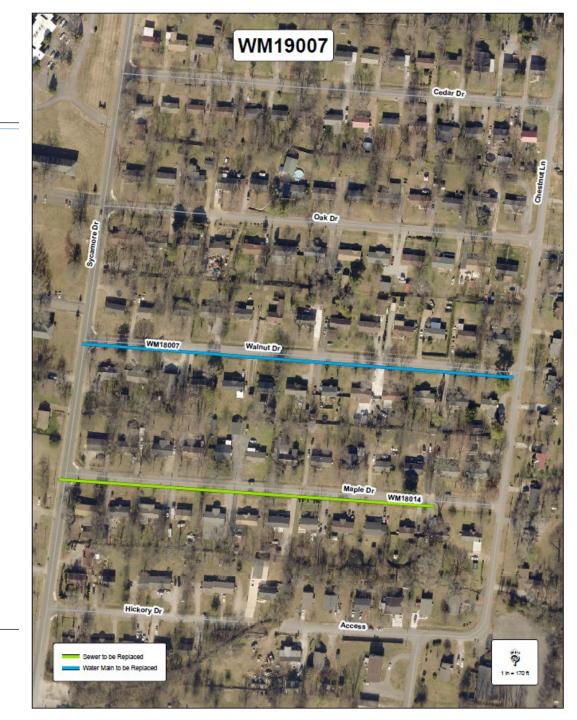




## FY 2019-2028 Capital Improvement Program

PROJECT # - WM19007
PROJECT NAME – WALNUT DRIVE
WATER IMPROVEMENTS
EST. COST = \$180,000
EST. TIMEFRAME: FY 2021
STAFF RANKING – 3 STAR \*\*\*

**PAGE - 186** 



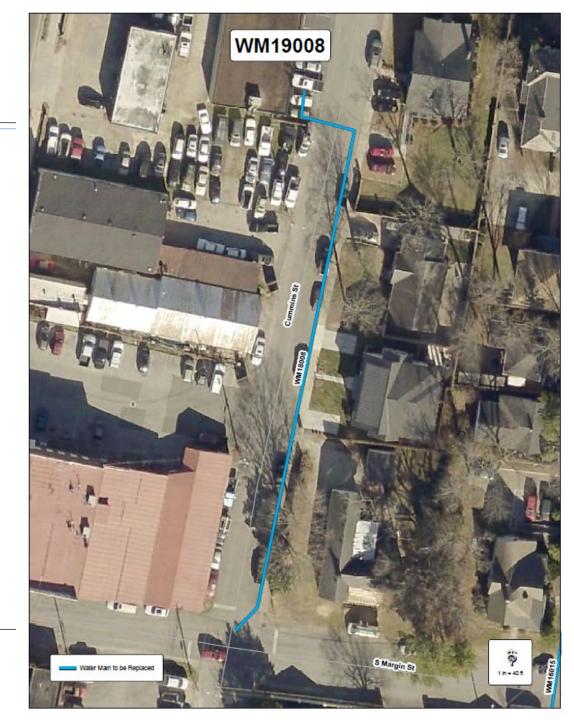


## FY 2019-2028 Capital Improvement Program

PROJECT # - WM19008
PROJECT NAME – CUMMINS STREET
WATER IMPROVEMENTS
EST. COST = \$75,000
EST. TIMEFRAME: FY 2021

STAFF RANKING - 3 STAR ★★★

**PAGE - 188** 



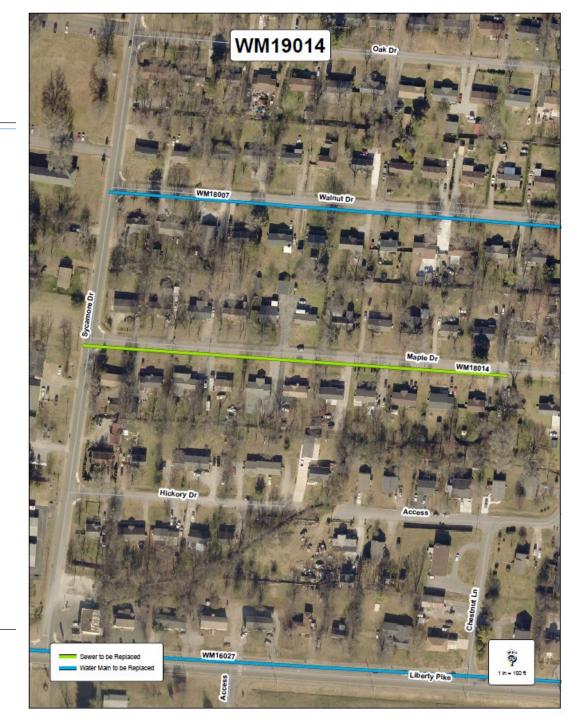


## FY 2019-2028 Capital Improvement Program

PROJECT # - WM19014
PROJECT NAME – MAPLE STREET
SEWER IMPROVEMENTS
EST. COST = \$306,000
EST. TIMEFRAME: FY 2022

STAFF RANKING – 3 STAR ★★★

**PAGE - 200** 





## FY 2019-2028 Capital Improvement Program

PROJECT # - WM19015
PROJECT NAME - NATCHEZ STREET
SEWER IMPROVEMENTS
EST. COST = \$720,000
EST. TIMEFRAME: FY 2021
STAFF RANKING - 3 STAR \*\*
PAGE - 202





#### FY 2019-2028 Capital Improvement Program

PROJECT # - WM19017 PROJECT NAME – UNIDENTIFIED WASTEWATER IMPROVEMENT PROJECTS

EST. COST = \$750,000

EST. TIMEFRAME: FY 2019-2020

STAFF RANKING – 4 STAR ★★★★

**PAGE - 206** 

#### FY 19 show FY 23 CIP FY2019-2028 Department Water Management City of Franklin, Tennessee Contact Water Management Director Type Improvement Project# WM19017 Useful Life 20+ Project Name Unidentified Wastewater Imrovement Projects Category Public Utilities Priority 4 Star Project Status Active Total Project Cost: \$750,000 Description The location of these projects are undentified and will be determined based upon priority and other factors that are determined by the WMD. Justification The location of these projects are undentified and will be determined based upon priority and other factors that are determined by the WMD.

FY 20

550.000

FY 21

FY 22

FY 23

Total

750,000

750,000

FY 19

Total

Expenditures

Construction



# Process Moving Forward



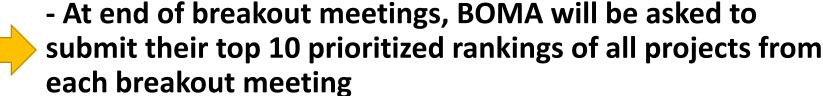
#### **Process Moving Forward (***Completed***)**

#### September 2018

- BOMA provides top 3 non water/sewer projects to staff
- BOMA provides additional projects not included in CIP book to staff

#### October 2018

- Breakout Meetings with BOMA
  - Transportation Water/Sewer Parks All Others







# **Process Moving Forward**

## November 2018

- Staff will present BOMA consolidated prioritized rankings
- Staff will present formal review of Financial Model & discuss available funding

# **December 2018/January 2019**

- Board Approval of FY 2019-2028 CIP Projects

#### **March 2019**

- City will issue G.O. Bonds to partially fund CIP projects

## **May 2019**

City Administrator will present annual capital budget for FY 2020



# Questions